



## CR6594 LT. COMMERCIAL • 7YR **LED CFL DIRECT INSTALL**

FOUR PIN-BASE REPLACEMENT LAMPS FOR **CFLS - HORIZONTALLY-MOUNTED LAMPS** 

### **FEATURES**

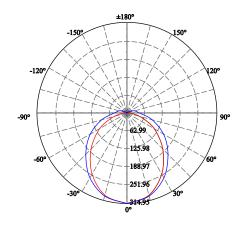
- PLUG & GO™ works with compatible electronic ballast
- Easy installation
- Horizontal mounting

#### **APPLICATION**

Ideal for retrofitting 18W-42W 4 pin CFL G24 lamps frequently used in downlights and sconces.

\*Not suitable for use with emergency ballast or signs.

#### **LIGHT DISTRIBUTION CURVE**



ELECTRICAL	LAMP SYSTEM POWER	
Wattage	9W 11W	
Voltage	120-277V	
Power Factor	0.87	
Total Harmonic Distortion (THD)	24.5	
LIGHTING PERFORMANCE		
Lumens	850	
Lumens Per Watt (Lm/W)	77	
Color Temperature (CCT)	4000K	
Color Rendering (CRI)	83	
R9 (Red Value)	N/A	
R13 (Skin Tones)	N/A	
Beam Angle	120°	
Light Distribution	Type VS	
Dimmable Lighting Control	<b>Dimmable</b> with dimming ballast	
ENVIRONMENT		
Operating Temperature	-4° ~ 113°F	
Suitable Location	DAMP	
Ingress Protection Rating	IP20	
Suitable Fixture Style	Enclosed	
LIFESPAN		
Average Life (Hours)	50,000	
Warranty (Years)	7	
COMPONENTS		
LED Light Source	N/A	
CONSTRUCTION		
Housing	PC	
Base / Power Supply	G24q 4 Pin / Plug In	
Finish	White	
QUALIFICATIONS		
QUALIFICATIONS	90475	

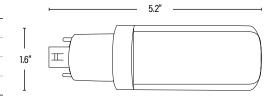


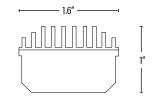
Manufactured by P.Q.L., Inc. • Published lumens on LED products are approximate and may vary slightly.

# CR6594 LT. COMMERCIAL • 7YR LED CFL DIRECT INSTALL



DIMENSIONS (Inches)	
Length	5.2"
Width/Diameter	1.6"
Height	1"
Weight (Lbs)	





Line drawings may not be to scale and are for general reference only.

PACKAGING		UPC	<b>DIMENSIONS</b> (LxWxH)	<b>GROSS WEIGHT</b> (Lbs)
Master Carton	50	10811768027218	30.3" x 9.4" x 3.7"	16.4
Inner Carton	10	20811768027215		
Individual Box	1	811768027211	5.7" x 1.6" x 1.3"	0.34
Country of Origin	China			
HS Tariff	9405.40.8200			

#### **ORDERING**

ITEM#	DESCRIPTION	CASE
CR6594	LED 9W/G24q/4 PIN/DI/40K/120-277V/H	10/50

Manufactured by P.Q.L., Inc. - Manufacturer Model # 90475